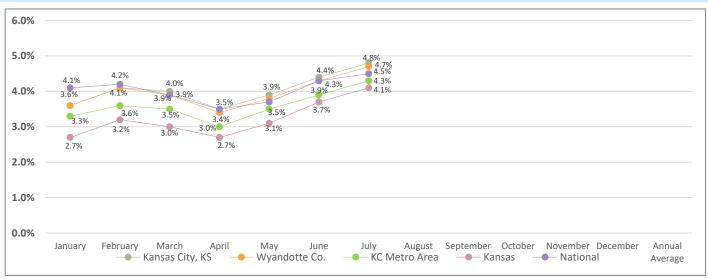
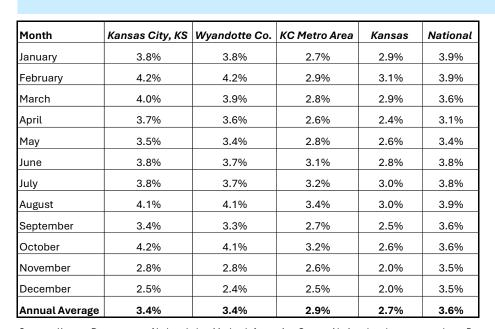
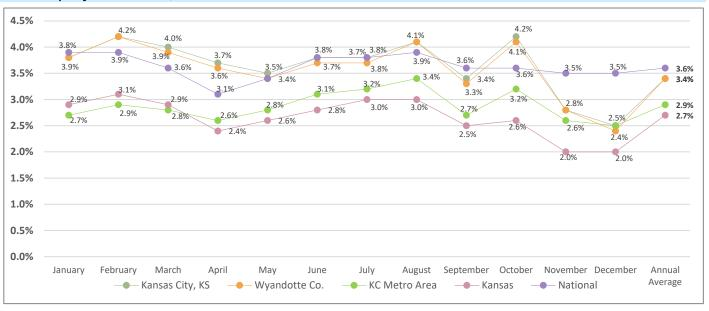
## Unemployment Rate, 2024

Month	Kansas City, KS	Wyandotte Co.	KC Metro Area	Kansas	National
January	3.6%	3.6%	3.3%	2.7%	4.1%
February	4.1%	4.1%	3.6%	3.2%	4.2%
March	4.0%	3.9%	3.5%	3.0%	3.9%
April	3.5%	3.4%	3.0%	2.7%	3.5%
May	3.9%	3.8%	3.5%	3.1%	3.7%
June	4.4%	4.3%	3.9%	3.7%	4.3%
July	4.8%	4.7%	4.3%	4.1%	4.5%
August					
September					
October					
November					
December					
Annual Average					



## Unemployment Rate, 2023





Source: Kansas Department of Labor, Labor Market Information Center; National and metro area data - Bureau of Labor Statistics. Note: Above figures are not seasonally adjusted.